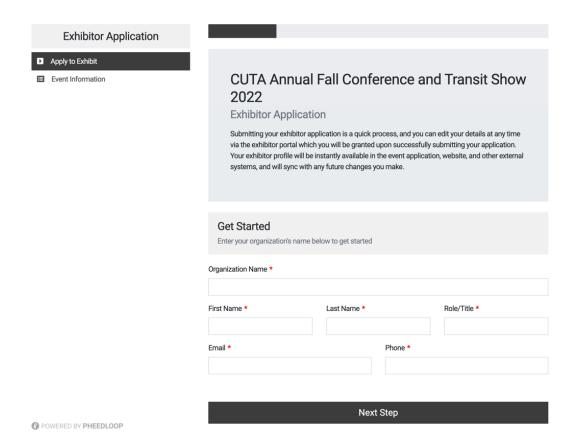


Inspire and influence the evolution of Integrated Urban Mobility Inspirer et influencer l'évolution de la mobilité urbaine intégrée.

CUTA's 2022 Transit Show – Exhibitor Application Instruction

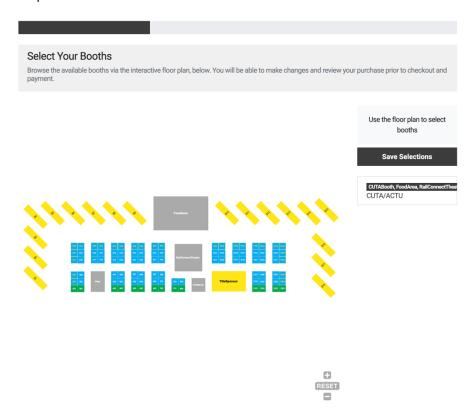
Apply to be an exhibitor here: https://pheedloop.com/exhibitor/contract/EVETDAECDSBWN/apply/

1. Please fill in your organization name and contact information. Click "Next Step" upon completion.





2. Please select your booth by clicking the corresponding icon(s) on the floorplan. You can zoom in and out using the + and – buttons on the right bottom corner. Click "Save Selection" upon completion.



3. Please fill in your company address, profile, and billing info. We encourage you to upload your logo and fill in your website link for promotional purposes. Click "Next Step" upon completion.

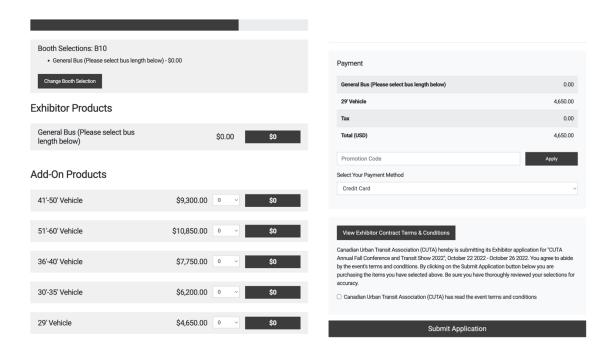
Company Information Organization Name *				Secondary Contact If the primary contact will not be coordinating your participation in CUTA Annual Fall Conference and Transit Show 2022, please enter the details for a secondary contact below to ensure your organization receives all information.			
				First Name Last Name		Title	
Address Line 1 *		Address Line 2					
				Email		Phone	Fax
City *	State/Province *	Zip/Postal Code *	Country *				
Work Phone *		Mobile Phone		Billing Address			
				☐ Billing address is same as company address			
Profile Details These details will instantly sync with the website, event app, and other external listings. You can edit these and many other details once your application is submitted via your exhibitor portal.			Address Line 1 *		Address Line 2		
			l.	City *	State/Province *	Zip/Postal Code *	Country *
Tagline	De Email			Phone Number *			
Organization Description / Promo Text 5000 Character Limit							
				Next Step			
Website	Twitter	Linked	fin				



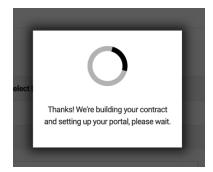
4. If you are purchasing a bus space, please note that you will have to select your **bus length** in the add-on section following this page. Please confirm that you understand this pre-requisite.



5. Please review your booth selection here. Include an add-on purchase if you have selected a bus space. Click "Submit Application" when you are ready.



6. Upon completion, you will be prompted with a loading screen. Please stay on this screen until the site processes your application.





7. You are all set to go! Please download your contract summary and visit the Exhibitor Portal for additional instructions on exhibiting. If you have any questions, please contact Jonah Vetro at vetro@cutaactu.ca.

